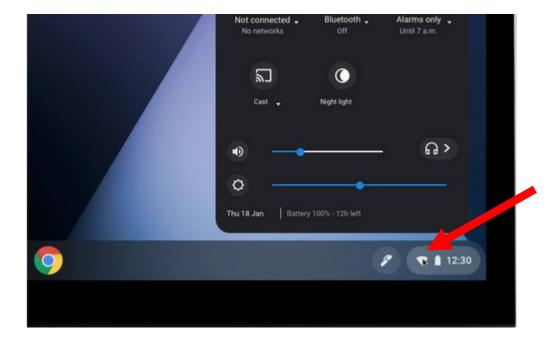
## **Wi-Fi Internet Access Connection Procedure**

## Chromebook

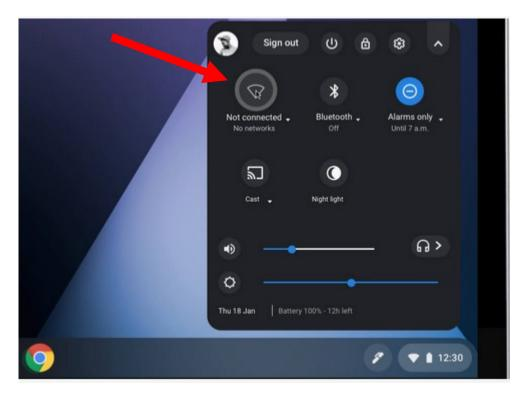
The library has provided wireless network service to connect your personal device to the World Wide Web while at your public library. All you need is a device with wireless adapter (Wi-Fi) and web browser. (NOTE: Your web browser must have cookies enabled to access the internet. <u>Network settings must be set to automatic and proxies must be disabled.</u>)

The following section describes how to connect to a wireless network using a **Google Chromebook**. This document presumes that you have the appropriate permissions on your laptop to setup a wireless connection.

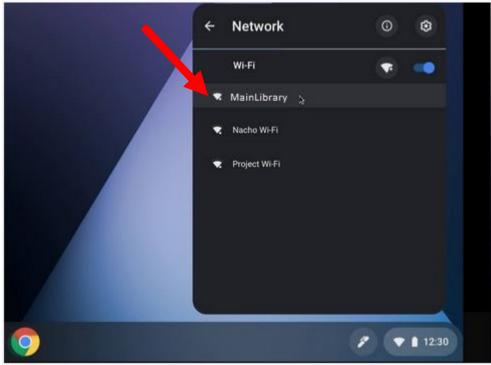
**1.** Click on the Quick Settings Panel at the bottom right of your screen.



## 2. Click on "no-network."

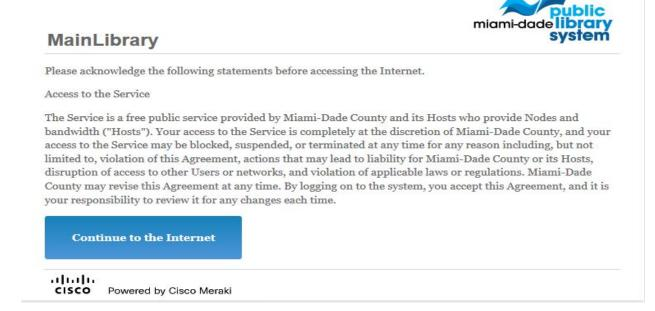


A list of wireless networks will be displayed. These are all the networks that are within range of your computer. Find the network that displays the Library's Name and click on it. (*Ex.*"MainLibrary")



Allow time for device to connect to network.

- 4. Now that your connection has been established, open your internet browser.
- 5. You will be directed to the page shown below:



Click Continue to the Internet to access the Internet.

## **Limitations and Disclaimers**

- The Library's wireless network uses an unsecure open connection. Information sent from or to your laptop can be captured by anyone else with a wireless device and the appropriate software, within three hundred feet
- Library staff is not able to provide technical assistance and no guarantee can be provided that you will be able to make a wireless connection
- The Library assumes no responsibility for the safety of equipment or for laptop configurations, security, or data files resulting from connection to the Library's network
- Printing is available at all Library locations from your personal Laptop or mobile device. If printing is desired you may sign up for one of the Library's PC'S or request a laptop, and print via the Library's print management system, or utilize our Mobile Printing feature. For more details on mobile printing, please visit our website at <a href="https://www.mdpls.org">www.mdpls.org</a>.

Library Name	(SSID) Wireless Network Name	Library Name	(SSID) Wireless Network Name
Allapattah	≻ Allapattah	Main Library	➤ MainLibrary
Arcola Lakes	➤ ArcolaLakes	Miami Beach Regional	≻ MiamiBeach
Bay Harbor	➢ BayHarbor	Miami Lakes	≻ MiamiLakes
Civic Center	➢ CivicCenter	Miami Springs	MiamiSprings
California Club	➤ CaliforniaClub	Model City	➤ ModelCity
Coconut Grove	➢ CoconutGrove	Naranja	≻ Naranja
Concord	➤ Concord	North Central	NorthCentral
Coral Gables	➤ CoralGables	North Dade Regional	➢ NorthDade
Coral Reef	➤ CoralReef	North Shore	NorthShore
Country Walk	CountryWalk	Northeast	➢ Northeast
Culmer/Overtown	➤ CulmerOvertown	Opa-Locka	➢ Opa-Locka
Doral	≻ Doral	Palm Springs North	PalmSprings
Edison	➤ Edison	Palmetto Bay	➢ PalmettoBay
Fairlawn	≻ Fairlawn	Pinecrest	➢ Pinecrest
Golden Glades	➢ GoldenGlades	Shenandoah	> Shenandoah
Hialeah Gardens	≻ HialeahGardens	South Dade Regional	SouthDade
Hispanic	≻ Hispanic	South Miami	SouthMiami
Homestead	➤ Homestead	South Shore	SouthShore
International Mall	➤ IntlMallLibrary	Sunny Isles Beach	➤ SunnyIsles
Kendale Lakes	≻ KendaleLakes	Sunset	SunsetLibrary
Kendall	≻ Kendall	Tamiami	≻ Tamiami
Key Biscayne	≻ KeyBiscayne	Virrick Park	> VirrickPark
Lakes of the Meadows	LakesoftheMeadows	Westchester Regional	> Westchester
Lemon City	➤ LemonCity	West Flagler	➤ WestFlagler
Litter River	➤ LitterRiver	West Kendall Regional	➤ WestKendall